ALL-IN-ONE Solar Street Light

60W/90W/120W/150W

Our all-in-one solar street light is super bright and ultra-wide, irradiation and the street light covers up to 120°, which can easily illuminate a 400 square foot area. It's built-in large-capacity battery, additional battery can increase energy by 66%, making the life of street lights longer. In the daytime, it can be fully charged in 6-8 hours and provides you with 30-36 hours of night lighting to provide bright lighting to ensure your way safety.





PRODUCT OVERVIEW

Cope Harsh Weather, IP65 Waterproof

This solar street light has very good waterproof, rainproof and lightning-proof performance, -4° F~120°F temperature resistance, IP65 waterproof, can work in all kinds of bad weather.

▶ High Brightness Solar Light

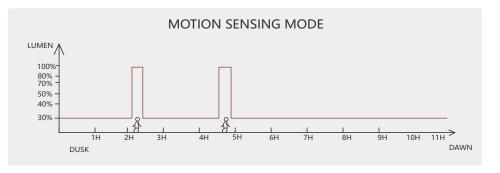
Our solar street light features 160 Im/w output lumens, which could provide super bright light meet your demand. It uses high quality SMD3030 LED chips to give you the best illumination experience but won't consume too much energy.

Secondary optical design

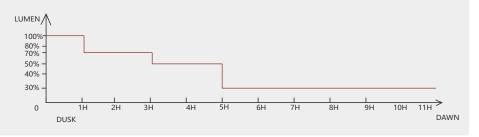
The secondary optical design makes the light emitted by the LED light source illuminate the illuminated area through the secondary focusing, so that the light can be effectively used.



HOW THE LIGHT WORKS







PRODUCT DETAILS

Anti-UV Optical lens

The Lens makes the light spot is uniform, there is no astigmatism, no shadow, and the transmittance is very high, which maximizes the utilization of LED light.

Motion Sensor

The light will work automatically at night. When people come, the light will working at 100% power, after people gone, the light will working at 30% power.

Aluminum Alloy Lamp Housing

The lamp housing is made of aluminum alloy, anodizing treatment on surface, and no fade. which is strong and stable, waterproof and rust-proof.

Solar Panel

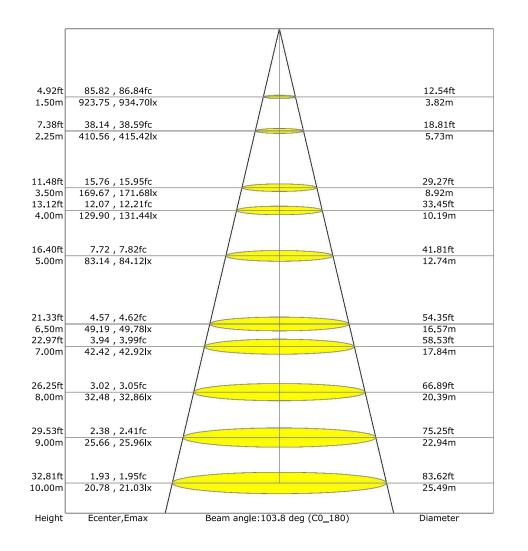
High quality polycrystalline silicon material, high charging efficiency, long lifespan

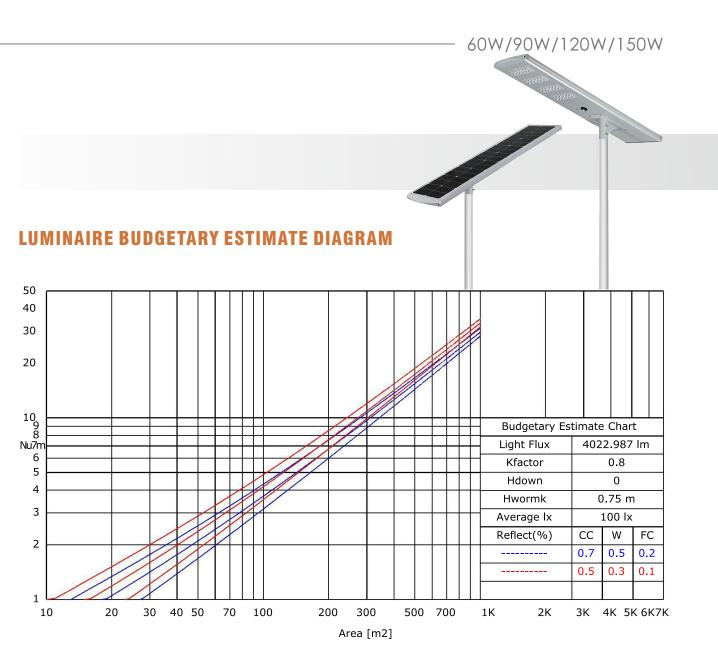


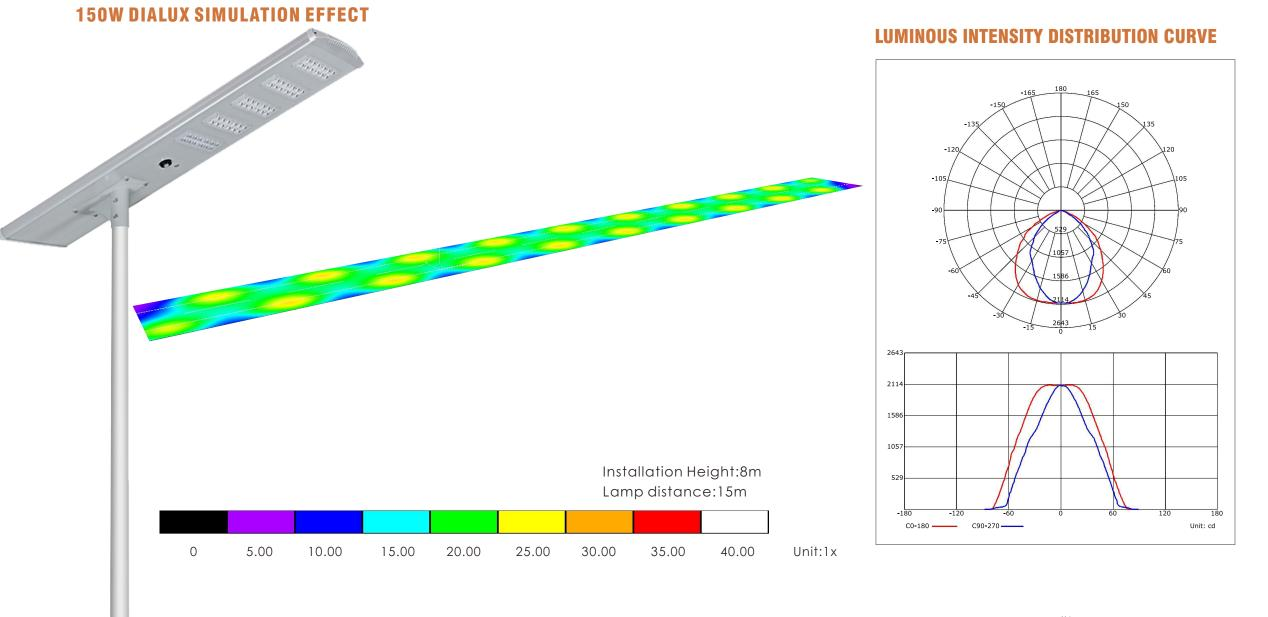


LED Chip

LX-DISTANCE DIAGRAM







BATTERY SPECIFICATION

| DesignLife | 6-8 years | | | | | | | | | |
|----------------------------------|----------------------------|----------------|-------------|-------|--|--|--|--|--|--|
| Nominal Voltage | | 3. | 2V | | | | | | | |
| Nominal Capacity | 43AH | 86AH | 86AH | 129AH | | | | | | |
| | Self-Discharge | | | | | | | | | |
| 3% of capacit | y declined pe | r month at 20' | °C(average) | | | | | | | |
| Op | eration Temp | erature Range | e | | | | | | | |
| Discharge | | -20~ | -60°C | | | | | | | |
| Charge | -10~60°C | | | | | | | | | |
| Storage | Storage -20~60°C | | | | | | | | | |
| Max.Discharge Current 77°F(25°C) | 50A(5s) | | | | | | | | | |
| Short Circuit Current | Short Circuit Current 100A | | | | | | | | | |

BATTERY GUARANTEE OF QUALITY

Battery Cells

High-end battery cells keep every cell's voltage, resistance, capacity, discharging always in sync.

Battery Protector

High precision IC keep performance more stable protect over load, over charge, over discharge, short circuit, over voltage, over current keep battery pack always safe and long life span.



Precision Welding Machine

Fully automatic precision welding machine can ensure that every battery can be welded firmly to prevent the danger of short circuit or power failure.

Aging Test Machine

every battery pack need to thorough charging and discharging test by the aging test machine to keep 100% qualified.

SMD 3030 INTRODUCTION



The SMD 3030 offers exceptional performance in a compact LED package. This high power LED is hot-color targeted which ensures that the LEDs fall within their specified color bin at the typical application conditions of 85°C. With its broad lumen coverage and wide range of CCT and CRI options, the SMD 3030 provides unparalleled design-in flexibility for indoor and outdoor lighting applications. Its high flux capability reduces the number of LEDs and enables industry leading system level lumen per dollar. The SMD 3030 is ideal as a drop in replacement for emitters with an industry standard 3.0mm x 3.0mm footprint.

Features

- Industry-standard 3030 footprint
- 9 bin color control enables tight color control
- Hot-color targeting ensures that color is within the ANSI bin at the typical application conditions of 85°C
- Enables 3- and 5-step MacAdam ellipse custom binning kits
- RoHS compliant and lead free
- Multiple CCT configurations for a wide range of lighting applications

Benefits

- Lower operating and manufacturing cost
- Ease of design and rapid go-to-market
- Uniform consistent white light
- Reliable and constant white point
- Environmentally friendly, complies with standards
- Design flexibility



Typical Color Spectrum 100% Relative Radiant Power(%) 80% ----- 5700K 60% 40% 20% 0% 480 430 530 580 630 **68**0 730 380 780 Wavelenath(nm) Note:Color spectra measured at nominal current for Tsp = 25° C

SOLAR PANEL SPECIFICATION



Specifications

| Peak Power(Pmax) | 60/80/100/120 |
|---------------------------------------|--------------------------|
| Maximum Power Voltage(Vmp) | 6/6/6/6 |
| Maximum Power Current(Imp) | 10/13.33/16.66/20 |
| Open Circuit Voltage(Voc) | 10.1/10.1/10.1/10.1 |
| Short Circuit Current(Isc) | 7.1 |
| Cells Efficiency(°C) | 18.09 |
| Module Efficiency(°C) | 13.93 |
| Power Tolerance | 0~+3% |
| Pmax Temperature Coefficients(W/°C) | -0.400% |
| Voc Temperature Coefficients(V/°C) | -0.300% |
| Isc Temperature Coefficients(A/°C) | +0.060% |
| NOCT Nominal Operating Cell Temperatu | re(°C) 45±2 |
| Operating and Storage Temperature(°C) | -40~+85 |
| Standard Test Condition(STC) | 1.000W/m²;AM 1.5;25+/-2℃ |
| | |

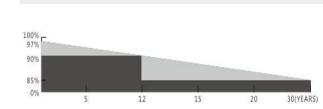
Mechanical characterisrtics

| Dimension | 730*373*4.5mm |
|--------------|---|
| | 1046*373*4.5mm |
| | 1415*373*4.5mm |
| | 1570*373*4.5mm |
| Front Glass | 3.2mm high transmission, low iron, tempered glass |
| Junction box | IP65 Rated |
| | |

Product Standard

Linear Performance Warranty

| Product Performance | IEC61215 |
|---------------------|----------|
| Product Safety | IEC61730 |





Guarantee on product materail and workmanship



Linear Power output warranty

Key Features



5 Busbar Cell:

5 Busbar Solar cell adpots new technology to improve the efficiency of modules, offers a better aesthetic apperance making it perfect for rooftop installation and application



High Efficiency

High Module conversion efficiency, through innovative manufactureing technology



Low-LightPerformance

Advanced glass and solar cell surface texturing allow for excellent performance in low-light environments



Serve Weather Resilience

Certified to withstand wind load(2400Pa) and snow load (5400Pa)



Durability against extreme enviromental conditions

High salt mist and ammonia resistance certified by TUV

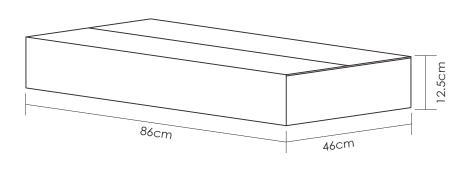


0-+5W Positive Tolerance Detailed information in Electrical Specifications

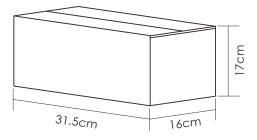
| Model | 0418A60-03 | Product Si |
|---------------------|-----------------------------|------------|
| LED Chip | 3030LED 48PCS | |
| Luminous Efficiency | 160lm/w | |
| Color Temperature | 6000K | |
| Solar Panel | 6V 60W,Mono-crystalline | |
| Battery Type | LiFePO4 3.2V 43AH | . Hartes |
| Charging Time | 6-8 hours | 407mm |
| Discharging Time | 30-36 hours | |
| Control Way | Motion Sensor+Light Control | |
| Material | Aluminum alloy | |
| Product Size | 811*407*209mm | |
| Install Height | 3-5m | |
| Warranty | 3 Years | |

| P/N | Power | Packing Size(CM) | | | | | G.W/CTN | |
|----------------|-------|------------------|-------|-------|---------|---------|---------|---------------|
| | | L | W | Н | PCS/CIN | CBM/CTN | (KGS) | |
| 0418A60-03 60W | (0)) | 86.00 | 46.00 | 12.50 | 1 | 0.0495 | 11.2 | Lamp body |
| | 60W - | 31.50 | 16.00 | 17.00 | 1 | 0.0086 | 1.6 | Support frame |

PACKAGING SPECIFICATION



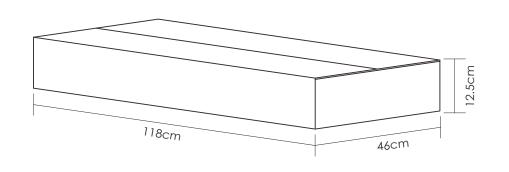
Lamp body




| Model | 0418B90-03 | Product Size |
|---------------------|-----------------------------|---|
| LED Chip | 3030LED 72PCS | |
| Luminous Efficiency | 160lm/w | |
| Color Temperature | 6000K | |
| Solar Panel | 6V 80W,Mono-crystalline | The second se |
| Battery Type | LiFePO4 3.2V 86AH | 1. |
| Charging Time | 6-8 hours | 407mm |
| Discharging Time | 30-36 hours | |
| Control Way | Motion Sensor+Light Control | |
| Material | Aluminum alloy | • 127r |
| Product Size | 1127*407*209mm | |
| Install Height | 4-6m | |
| Warranty | 3 Years | |

| | P/N | Power . | Packing Size(CM) | | | | | G.W/CTN | |
|------------|--------|---------|------------------|-------|---|---------|---------|---------------|--|
| | r / IN | | L | W | Н | PCS/CIN | CBM/CTN | (KGS) | |
| | | 118.00 | 46.00 | 12.50 | 1 | 0.0679 | 13.4 | Lamp body | |
| 0418B90-03 | 90W | 31.50 | 16.00 | 17.00 | 1 | 0.0086 | 1.6 | Support frame | |

PACKAGING SPECIFICATION



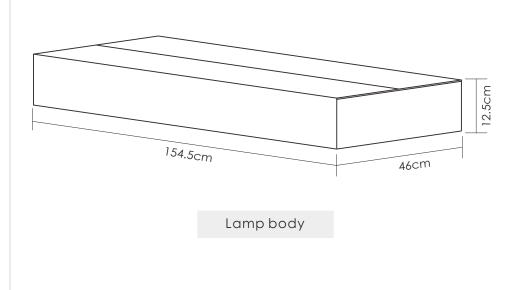
Lamp body

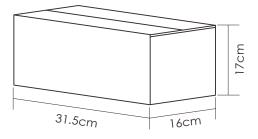


| Model | 0418C120-03 | Product Size |
|---------------------|-----------------------------|--------------|
| LED Chip | 3030LED 96PCS | |
| Luminous Efficiency | 160lm/w | |
| Color Temperature | 6000K | |
| Solar Panel | 6V 100W,Mono-crystalline | |
| Battery Type | LiFePO4 3.2V 86AH | 407mm |
| Charging Time | 6-8 hours | |
| Discharging Time | 30-36 hours | 300300 |
| Control Way | Motion Sensor+Light Control | |
| Material | Aluminum alloy | - 149 |
| Product Size | 1496*407*209mm | |
| Install Height | 6-8m | |
| Warranty | 3 Years | |

| P/N | Power | Packing Size(CM) | | | | | G.W/CTN | |
|------------------|--------|------------------|-------|-------|---|---------|---------|---------------|
| | 1 / 19 | | L | W | Н | PCS/CIN | CBM/CTN | (KGS) |
| 0418C120-03 120V | 10014 | 154.50 | 46.00 | 12.50 | 1 | 0.0888 | 15.5 | Lamp body |
| | 120W | 31.50 | 16.00 | 17.00 | 1 | 0.0086 | 1.6 | Support frame |

PACKAGING SPECIFICATION

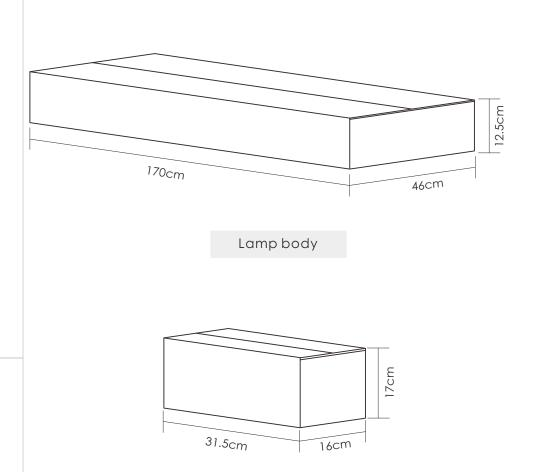




| Model | 0418D150-03 | Product Size |
|---------------------|-----------------------------|-------------------------|
| LED Chip | 3030LED 120PCS | |
| Luminous Efficiency | 160lm/w | |
| Color Temperature | 6000K | |
| Solar Panel | 6V 120W,Mono-crystalline | 17 Harrison Contraction |
| Battery Type | LiFePO43.2V129AH | 407mm |
| Charging Time | 6-8 hours | |
| Discharging Time | 30-36 hours | 2008.0000 |
| Control Way | Motion Sensor+Light Control | |
| Material | Aluminum alloy | |
| Product Size | 1651*407*209mm | |
| Install Height | 8-10m | |
| Warranty | 3 Years | |

| P/N | Power | Packing Size(CM) | | | | | G.W/CTN | |
|----------------|--------|------------------|-------|-------|---|---------|---------|---------------|
| | F / IN | | L | W | Н | PCS/CTN | CBM/CTN | (KGS) |
| 0418D150-03 15 | 150W - | 170.50 | 46.00 | 12.50 | 1 | 0.0978 | 17 | Lamp body |
| | | 31.50 | 16.00 | 17.00 | 1 | 0.0086 | 1.6 | Support frame |

PACKAGING SPECIFICATION



60W/90W/120W/150W

INSTALLATION GUIDE

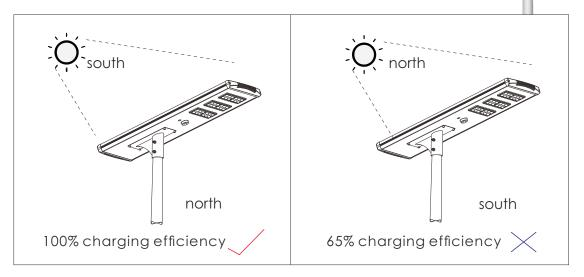


WARNING

- Please avoid looking directly at the light.
- Dismantling process must be carried out in a safe place.
- Do not short-circuit, disassemble; do not put in the water and near the fire.
- Without the guidance of experts, users are forbidden to repair or dismantle the lights; The supplier shall not be responsible for any consequences owing to incorrect operation or wrong maintained by users.

1. Insert the lamp arm into the lamp body and tighten the screw.

2.Please select the appropriate product according to the installation site's sunlight intensity and required operating time. If you are in the northern hemisphere, face the solar panels towards the south as far as possible when installing the solar light; if you are in the southern hemisphere, face the solar panels towards the north.



(A diagram for how the orientation impacts on power generation efficiecy)

APPLICATIONS

