Note: the company reserves the right to make change on the product appearance and no further notice is given. The dimension and color of and any product are subject to those of the material object.



### SHKL SHOWER ENCLOSURE

info@shklbathroom.com www.shklbathroom.com



#### FOSHAN SHKL SANITARY WARE CO., LTD


Showroom Address: B106/B108, F1 China Ceramics City, Chancheng Disctrict, Foshan City, Guangdong Province

Tel: +86-757-82583932 Fax: +86-757-82583936 E-mail: info@shklbathroom.com Website: www.shklbathroom.com

SHKL SHOWER ENCLO

# SHKL





## **ABOUT** US

Foshan SHKL Sanitary Ware Co., Ltd was established in 2004 in Foshan. With 7 business divisions, include 2 manufacturing bases and over 800 workers, you can discover our high-performance in sustainable range of luxury bathroom vanities, shower enclosure, smart mirrors and other related bathroom accessories with superb functionality and innovative designs. SHKL is Top 10 bathroom vanity brand in China. It is our goal to bring innovative designs and quality products to our valued customers. After nineteen years of hard work and persistence, we leads the industry in quality, fashion and styling, extravagates with outstanding customer service care, has the exceptional experience and rigorous quality standards to ensure the end products to exceed your expectations.



### **COMPANY HISTORY** 19 YEARS

### IN 2004-2006

Foshan SHKL Sanitary Ware Co., Ltd was established in May of 2004. Took the lead in launching "SHKL" brand solid wood the Shanghai Kitchen & Bath Exhibition, Layouted the global market, and setted off the trend of solid wood bathroom

### IN 2010-2014

SHKL entered the E-commerce industry and became the president unit of Foshan Bathroom Cabinet Alliance, Leading the industry toward a new era of development. Meanwhile, SHKL established "SHKL Business School", "SHKL Mutual Aid Foundation", launched "ERP management" to promote staff growth, customer service was comprehensively upgraded. SHKL was awarded "China Top 10 Sanitary Ware Brands", "Top Ten Brand", "Foshan City Integrity Enterprise" and "Chinese Sanitary Ware Industry 20 years Outstanding Branded Enterprises", etc.

### IN 2018-2019

SHKL brand was constantly improving, promote and lead peers to achieve integrated bathroom customization, The chairman and the brand were recognised accordingly. SHKL chairman was awarded "the backbone of Chinese sanitary ware for 30 years" award, and SHKL brand was honored "Guangdong Famous Brand ", "National High-tech Enterprise" and other honorary titles. SHKL won the best booth award in KBIS Exhibition, its brand influence has been established.

### IN 2015-2017

SHKL signed with Mr. Aref Fourat, a famous Swiss designer, setted up European R&D center, and continuely expanded the scale of factory. SHKL purchased 100,000 square meters of commercial land to build workshops in Qingyuan, Concentrate on the production of plywood succession, SHKL was constantly appearing in well-known media, Products also won a number of awards. At the same time, SHKL constantly expanding overseas markets, as SHKL attended several international famous exhibitions, such as KBIS, ISH, Dubai BIG 5 and so

### IN 2007-2009

40,000 square meter. SHKL became the leader in the bathroom cabinet industry, and incubate two branches to produce shower enclosure and plywood bathroom vanity. The plant constantly upgraded, step from solid wood bathroom vanity to integral sanitary ware era. During these years, SHKL went abroad and appeared in the Dubai Big 5 Exhibition, Shanghai Kitchen & Bath Exhibition, Frankfurt ISH Exhibition, Canton Fair and other well-

### IN 2020-2023

In a tough market environment, SHKL undertook its social responsibility and achieved growth against the trend. In the face of the severe pandemic and trade war between China and United States, SHKL constantly improved itself and achieved good results, re-planed the company's development strategy for a better future.

We look forward to connecting with you to create our modern and beautiful living spaces.

### **GLASS PROCESSING** CENTER

SHKL is the only shower room manufacturer in the industry who masters the production technology of laminated glass (bulletproof glass). It completely solves the problem of shower room explosion during usage. It is the sadest shower room product so far!

111

Big warehouse for accessories and profile





### METAL FRAME PROCEEDING CENTRE

As the only stainless steel deep processing center in the industry, it effectively solved the efficiency bottleneck of long lead time of stainless steel frame, and the quality and the unit price has been effectively controlled compared to the exist procurement model.





Three production line : With 2,000 sq m<sup>2</sup> (200,000 sq.ft) production base; Annual out put of 120,000 sets .

### LAMINATED GLASS PROCESS

**OUR** ADVANTAGE










HIGH PRODUCTION CAPACITY



### **OUR** INDEX

### 001-016 WHEEL SERIES

003	55 SERIES
005	58 SERIES
007	56 SERIES
011	90 SERIES
013	92 SERIES
015	93 SERIES

### 017-034 FRAME SERIES

019	07 SERIES
021	08 SERIES
023	22 SERIES
025	37 SERIES
027	84 SERIES
029	85 SERIES
031	89 SERIES
033	<b>38 SERIES</b>

### 035-050 FRAMELESS SERIES

037	23 SERIES
039	77 SERIES
043	97 SERIES
045	99 SERIES
047	91 SERIES
049	94 SERIES

#### 051-056 BATHTUB SCEREEN SERIES

052 98 SERIES

### 057-058 **SHOWER TRAY** SERIES






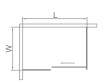
# WHEEL SERIES

SHKL , wheel serious here provide you a most smooth feelings ,most silence space.





Glass Thickness: 10mm Tempered Glass Frame Material: 304 Stainless Steel Frame Color: Chrome, Sand finish, Brush finish, Hairline finish, Electroplated black,Matt black Size: 900 \* 1200 \* 2000 mm Customizing Range:  $1200 \le L \le 1600$  $800 \leqslant W \leqslant 1200 \qquad 2000 \leqslant H \leqslant 2200$ 



#### KL5656312

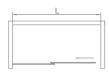
Glass Thickness: 10mm Tempered Glass Frame Material: 304 Stainless Steel Frame Color: Chrome, Sand finish, Brush finish, Hairline finish, Electroplated black,Matt black Size: 1400 \* 2000 mm Customizing Range: 1400  $\leqslant$  L  $\leqslant$  1800  $\,$  / 2000  $\leqslant$  H  $\leqslant$  2200





#### KL5656212

Glass Thickness: 10mm Tempered Glass Frame Material: 304 Stainless Steel Frame Color: Chrome, Sand finish, Brush finish, Hairline finish, Electroplated black,Matt black Size: 900 \* 1200 \* 2000 mm Customizing Range:  $1000 \le L \le 1400$  /  $2000 \le H \le 2200$ 



#### KL5656422

Glass Thickness: 10mm Tempered Glass Frame Material: 304 Stainless Steel Frame Color: Chrome, Sand finish, Brush finish, Hairline finish, Electroplated black,Matt black Size: 1400 \* 2000 mm Customizing Range:  $1400 \le L \le 1800 / 2000 \le H \le 2200$ 



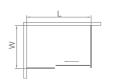






#### KL5556312A

Glass Thickness: 10mm Tempered Glass Frame Material: 304 Stainless Steel Frame Color: Chrome, Sand finish, Brush finish, Hairline finish, Electroplated black,Matt black Size: 900 \* 1200 \* 2000 mm Customizing Range: 1200 ≤ L ≤ 1600  $800 \leqslant W \leqslant 1200 \qquad 2000 \leqslant H \leqslant 2200$ 



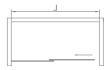






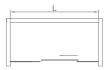
#### KL5656212A

Glass Thickness: 10mm Tempered Glass Frame Material: 304 Stainless Steel Frame Color: Chrome, Sand Pnish, Brush Pnish, Hairline Pnish, Electroplated black,Matt black Size: 900 \* 1200 \* 2000 mm Customizing Range:  $1000 \le L \le 1400$  /  $2000 \le H \le 2200$ 



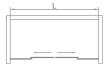
#### KL5656312A

Glass Thickness: 10mm Tempered Glass Frame Material: 304 Stainless Steel Frame Color: Chrome, Sand Pnish, Brush Pnish, Hairline Pnish, Electroplated black,Matt black Size: 1400 \* 2000 mm Customizing Range:  $1400 \le L \le 1800$  /  $2000 \le H \le 2200$ 



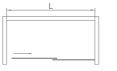
#### KL5656422A

Glass Thickness: 10mm Tempered Glass Frame Material: 304 Stainless Steel Frame Color: Chrome, Sand Pnish, Brush Pnish, Hairline Pnish, Electroplated black,Matt black Size: 1400 \* 2000 mm Customizing Range:  $1400 \le L \le 1800$  /  $2000 \le H \le 2200$ 



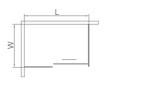


Glass Thickness: 8mm Tempered Glass Frame Material: 304 Stainless Steel Frame Color: Chrome, Sand finish, Brush finish, Hairline finish, Electroplated black,Matt black Size: 1200 \* 2000 mm Customizing Range: 1200  $\leq$  L  $\leq$  1600  $\,$  / 2000  $\leq$  H  $\leq$  2200  $\,$ 



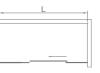
#### KL5590312

Glass Thickness: 8mm Tempered Glass Frame Material: 304 Stainless Steel Frame Color: Chrome, Sand finish, Brush finish, Hairline finish, Electroplated black,Matt black Size: 900\*1200 \* 2000 mm Customizing Range:  $1200 \le L \le 1600$  $800 \leqslant W \leqslant 1200 \qquad 2000 \leqslant H \leqslant 2200$ 



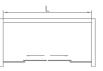
#### KL5690312

Glass Thickness: 8mm Tempered Glass Frame Material: 304 Stainless Steel Frame Color: Chrome, Sand finish, Brush finish, Hairline finish, Electroplated black,Matt black Size: 1400 \* 2000 mm Customizing Range: 1400  $\leqslant$  L  $\leqslant$  1800  $\,$  / 2000  $\leqslant$  H  $\leqslant$  2200



#### KL5690422

Glass Thickness: 8mm Tempered Glass Frame Material: 304 Stainless Steel Frame Color: Chrome, Sand finish, Brush finish, Hairline finish, Electroplated black,Matt black Size: 1400 \* 2000 mm Customizing Range: 1400  $\leqslant$  L  $\leqslant$  1800  $\,/$  2000  $\leqslant$  H  $\leqslant$  2200



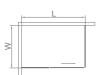








Glass Thickness: 10mm Tempered Glass Frame Material: 304 Stainless Steel Frame Color: Chrome, Sand finish, Brush finish, Hairline finish, Electroplated black,Matt black Size: 900 \* 1200 \* 2000 mm Customizing Range: $1200 \le L \le 1600$  $800 \le W \le 1200$  $2000 \le H \le 2200$ 





#### KL5592422

Glass Thickness: 10mm Tempered Glass Frame Material: 304 Stainless Steel Frame Color: Chrome, Sand finish, Brush finish, Hairline finish, Electroplated black,Matt black Size: 900 \* 900 \* 2000 mm / 1000\*1000\*2000 mm Customizing Range:  $900 \le L \le 1200$ 900 ≤ W ≤ 1200 2000 ≤ H ≤ 2200





#### KL5692212

Glass Thickness: 10mm Tempered Glass Frame Material: 304 Stainless Steel Fram Color: 8K Mirrored Polishing/Titanium/Brushed Size: 1200 \* 2000 mm Customizing Range:  $1000 \le L \le 1400/2000 \le H \le 2200$ 





# **FRAME** SERIES

SHKL SHOWER ENCLOSURE


With excellent craftsmanship and fashion aesthetic integration, to create a romantic and elegant atmosphere. Fully-closed double rail design will never be derailed and have no shaking. The product safety performance has reached the top.

()

()

Top rail wall thickness has reached 3.0mm thick, and its rigidity and bearing capacity are far beyond the 1.2mm thick top rail used commonly in the market.

304 stainless steel 8-pulley has no rust or oil leakage, with the bearing capacity and sliding smoothness much better than the double-pulley product mostly used in the market.







SHKL SHOWER ENCLOSURE



SHKL SHOWER ENCLOSURE



#### KL-5154310

Pivot shower door

• 5/16" (8mm) thick SGCC and ANSI certified tempered glass for added safety

• Vertical bar door handle

• Quality 304-series stainless steel constructed hardware in a

chrome finish is guaranteed to never rust

Outward opening



#### KL56A4222


Aluminum framed double sliding door • 5/16" (8mm) thick SGCC and ANSI certified tempered glass for added safety

• Minimalist design, with unique aluminum oxidation process and special finishes

• Minimalist towel bar handle

• The aluminum profile is integrally formed, and the

track is as thick as 5mm



#### KL-AS001-SG

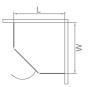
34-in Single panel frameless shower door • Fixed glass panel creates an open, walk-in shower

Reversible left or right side installation

• 3/8" (10mm) thick SGCC and ANSI certified tempered glass for added safety



Glass Thickness: 10mm Tempered Glass Frame Material: 304 Stainless Steel Frame Color: Chrome,Sand finish,Brush finish,Hairline finish,Electroplated black,Matt black Size: 900 \* 900 \* 2000 mm / 1000 \* 1000 \* 2000 mm Customizing Range: 900 ≤ L ≤ 1200 900 ≤ W ≤ 1200 1850 ≤ H ≤ 2200



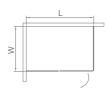






#### KL5507310

Glass Thickness: 10mm Tempered Glass Frame Material: 304 Stainless Steel Frame Color: Chrome, Sand finish, Brush finish, Hairline Þnish,Electroplated black,Matt black Size: 800 \* 1200 \* 2000 mm Customizing Range:  $1000 \le L \le 1600$  $800 \le W \le 1200$   $1850 \le H \le 2200$ 



#### KL5607210

Glass Thickness: 10mm Tempered Glass Frame Material: 304 Stainless Steel Frame Color: Chrome,Sand finish,Brush finish,Hairline Þnish,Electroplated black,Matt black Size: 1200 \* 2000 mm Customizing Range:  $900 \le L \le 1400$  /  $1850 \le H \le 2200$ 



#### KL5607310

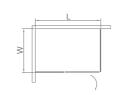
Glass Thickness: 10mm Tempered Glass Frame Material: 304 Stainless Steel Frame Color: Chrome,Sand finish,Brush finish,Hairline Þnish,Electroplated black,Matt black Size: 1400 \* 2000 mm Customizing Range:  $1400 \le L \le 1800$  /  $1850 \le H \le 2200$ 





#### KL5508310B

Glass Thickness: 8mm Tempered Glass Frame Material: 6463Aluminum Alloy Frame Color: Polished silver,Sand silver,Hairline Pnish silver Size: 800\*1200\* 2000 mm Customizing Range:  $1000 \le L \le 1400$ 800 ≤ W ≤ 1200 1850 ≤ H ≤ 2000



#### KL5608210

Glass Thickness: 8mm Tempered Glass Frame Material: 6463Aluminum Alloy Frame Color: Polished silver, Sand silver, Hairline finish silver Size: 1200\* 2000 mm Customizing Range:  $1000 \le L \le 1600 / 1850 \le H \le 2200$ 



#### KL5608310

Glass Thickness: 8mm Tempered Glass Frame Material: 6463Aluminum Alloy Frame Color: Polished silver, Sand silver, Hairline finish silver Size: 1400\* 2000 mm Customizing Range: 1200  $\leqslant$  L  $\leqslant$  1800  $\,$  / 1850  $\leqslant$  H  $\leqslant$  2200  $\,$ 





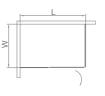




### **Product** Features

#### KL5522310

Glass Thickness: 6 mm Tempered Glass Frame Material: 6463Aluminum Alloy Frame Color: Polished silver, Sand silver, Hairline Pnish silver Size: 800\*1200\* 2000 mm Customizing Range:  $1000 \le L \le 1400$ 800 ≤ W ≤ 1200 1850 ≤ H ≤ 2000



#### KL5622210

Glass Thickness: 6 mm Tempered Glass Frame Material: 6463Aluminum Alloy Frame Color: Polished silver, Sand silver, Hairline finish silver Size: 1200\* 2000 mm Customizing Range:  $1000 \le L \le 1600 / 1850 \le H \le 2200$ 



#### KL5622310

Glass Thickness: 6mm Tempered Glass Frame Material: 6463Aluminum Alloy Frame Color: Polished silver, Sand silver, Hairline finish silver Size: 1400\* 2000 mm Customizing Range: 1200  $\leqslant$  L  $\leqslant$  1800 / 1850  $\leqslant$  H  $\leqslant$  2200



#### KL5622420

Glass Thickness: 6mm Tempered Glass Frame Material: 6463Aluminum Alloy Fram Color: Chrome/Matt Silver/Sanding Silver/Brushed Size: 1400\* 2000 mm Customizing Range: 1400  $\leqslant$  L  $\leqslant$  1800  $\,/\,$  1850  $\leqslant$  H  $\leqslant$  2200












Glass Thickness: 6mm Tempered Glass Frame Material: 6463Aluminum Alloy Frame Color: Polished silver, Sand silver, Hairline finish silver Size: 800\*1200\* 2000 mm Customizing Range: 600  $\leq$  L  $\leq$  1400  $800 \leqslant W \leqslant 1200 \quad 1850 \leqslant H \leqslant 2000$ 



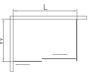


#### KL5637220

Glass Thickness: 6mm Tempered Glass Frame Material: 6463Aluminum Alloy Frame Color: Polished silver, Sand silver, Hairline finish silver Size: 1200\* 2000 mm Customizing Range: 800  $\leqslant$  L  $\leqslant$  1400  $\,/\,$  1850  $\leqslant$  H  $\leqslant$  2000



Glass Thickness: 8mm Tempered Glass Frame Material: 6463Aluminum Alloy Frame Color: Polished silver, Sand silver, Hairline finish silver Size: 900 \* 1200 \* 2000 mm Customizing Range: $1200 \le L \le 1600$  $800 \le W \le 1200$  $1900 \le H \le 2000$ 





#### KL5684222B

Glass Thickness: 8mm Tempered Glass Frame Material: 6463Aluminum Alloy Frame Color: Polished silver, Sand silver, Hairline Pnish silver Size: 1400\* 2000 mm Customizing Range:  $1200 \le L \le 1800$  /  $1900 \le H \le 2000$ 



Glass Thickness: 6mm Tempered Glass Frame Material: 6463Aluminum Alloy Frame Color: Polished silver, Sand silver, Hairline finish silver Size: 900 \* 900 \* 2000 mm / 1000 \* 1000 \* 2000 mm Customizing Range: 800 ≤ L ≤ 1200 800 ≤ W ≤ 1200 1850 ≤ H ≤ 2200





#### KL5285422

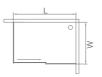
Glass Thickness: 6mm Tempered Glass Frame Material: 6463Aluminum Alloy Frame Color: Polished silver, Sand silver, Hairline finish silver Size: 900 \* 900 \* 2000 mm / 1000 \* 1000 \* 2000 mm Customizing Range: 800 ≤ L ≤ 1200 800 ≤ W ≤ 1200 1850 ≤ H ≤ 2200





#### KL5585312

Glass Thickness: 6mm Tempered Glass Frame Material: 6463Aluminum Alloy Frame Color: Polished silver, Sand silver, Hairline finish silver Size: 900 \* 1200 \* 2000 mm Customizing Range: 1200 ≤ L ≤ 1600 800 ≤ W ≤ 1200 1850 ≤ H ≤ 2200

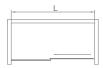






#### KL5685212

Glass Thickness: 6mm Tempered Glass Frame Material: 6463Aluminum Alloy Frame Color: Polished silver, Sand silver, Hairline finish silver Size: 1200 \* 2000 mm Customizing Range:  $1100 \le L \le 1400 / 1850 \le H \le 2200$ 



#### KL5685312

Glass Thickness: 6mm Tempered Glass Frame Material: 6463Aluminum Alloy Frame Color: Polished silver, Sand silver, Hairline finish silver Size: 1400 \* 2000 mm Customizing Range:  $1400 \le L \le 1800 / 1850 \le H \le 2200$ 





Glass Thickness: 8mm Tempered Glass Frame Material: 304 Stainless Steel Frame Color: Chrome,Sand Pnish,Brush Pnish,Hairline Pnish, Electroplated black,Matt black Size: 900 \* 900 \* 2000 mm / 1000 \* 1000 \* 2000 mm Customizing Range:  $800 \le L \le 1400$ 800 ≤ W ≤ 1400 1850 ≤ H ≤ 2200



#### KL5638210

Glass Thickness: 8mm Tempered Glass Frame Material: 304 Stainless Steel Frame Color: Chrome,Sand Pnish,Brush Pnish,Hairline Pnish, Electroplated black,Matt black Size: 1200 \* 2000 mm Customizing Range:  $1000 \le L \le 1600$  /  $1850 \le H \le 2200$ 



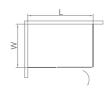


141



#### KL5538310

Glass Thickness: 8mm Tempered Glass Frame Material: 304 Stainless Steel Frame Color: Chrome, Sand finish, Brush finish, Hairline finish, Electroplated black,Matt black Size: 800 \* 1200 \* 2000 mm Customizing Range: 1000 ≤ L ≤ 1400 800 ≤ W ≤ 1200 1850 ≤ H ≤ 2200



#### KL5638310

Glass Thickness: 8mm Tempered Glass Frame Material: 304 Stainless Steel Frame Color: Chrome, Sand finish, Brush finish, Hairline finish, Electroplated black,Matt black Size: 1400 \* 2000 mm Customizing Range: 1200  $\leqslant$  L  $\leqslant$  1800  $\,$  / 1850  $\leqslant$  H  $\leqslant$  2200



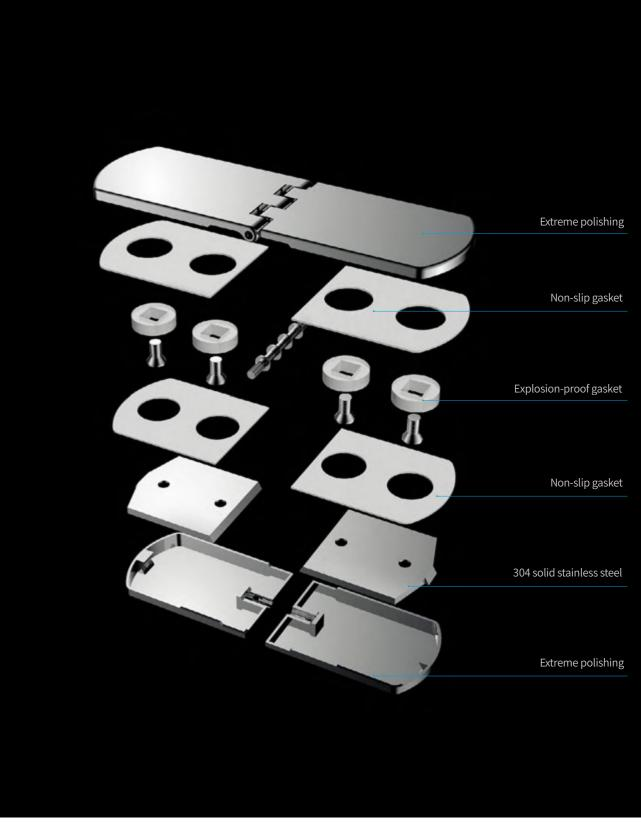


**38** SERIES



# FRAMELESS SERIES

A comfortable bathroom brings the super enjoy sense to life Living in the simple atmosphere could make you enter to a new world!





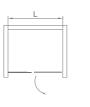
**SHKL** . P043

### **Product** Features



#### KL5623210

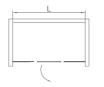
Glass Thickness: 8mm Tempered Glass Frame Material: copper Fram Color: Chrome/Matt Black Size: 1200 \* 2000 mm Customizing Range:  $1000 \le L \le 1600$  /  $1850 \le H \le 2200$ 





#### KL5623310

Glass Thickness: 8mm Tempered Glass Frame Material: copper Fram Color: Chrome/Matt Black Size: 1400 \* 2000 mm Customizing Range:  $1200 \le L \le 1800$  /  $1850 \le H \le 2200$ 









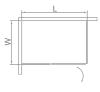
#### KL5123310

Glass Thickness: 8mm Tempered Glass Frame Material: copper Fram Color: Chrome/Matt Black Size: 900 \* 900 \* 2000 mm / 1000 \* 1000 \* 2000 mm Customizing Range: 800 ≤ L ≤ 1400 800 ≤ W ≤ 1400 1850 ≤ H ≤ 2200





Glass Thickness: 8mm Tempered Glass Frame Material: copper Fram Color: Chrome/Matt Black Size: 800 \* 1200 \* 2000 mm Customizing Range: 1000 ≤ L ≤ 1400  $800 \leqslant W \leqslant 1200 \qquad 1850 \leqslant H \leqslant 2200$ 





Glass Thickness: 8mm/10mm Tempered Glass Frame Material: 304 Stainless Steel Frame Color: Chrome, Sand finish, Brush finish, Hairline finish, Electroplated black,Matt black Size: 900 \* 900 \* 2000 mm / 1000 \* 1000 \* 2000 mm Customizing Range: 800 ≤ L ≤ 1400  $800 \leqslant W \leqslant 1400 \qquad 1850 \leqslant H \leqslant 2200$ 





#### KL5577310B

Glass Thickness: 8mm/10mm Tempered Glass Frame Material: 304 Stainless Steel Frame Color: Chrome,Sand Þnish,Brush Þnish,Hairline Þnish, Electroplated black,Matt black Size: 800 \* 1200 \* 2000 mm Customizing Range: 1000 ≤ L ≤ 1400 800 ≤ W ≤ 1200 1850 ≤ H ≤ 2200

77 series





Glass Thickness: 8mm/10mm Tempered Glass Frame Material: 304 Stainless Steel Frame Color: Chrome, Sand finish, Brush finish, Hairline finish, Electroplated black,Matt black Size: 1400 \* 2000 mm Customizing Range: 1000  $\leqslant$  L  $\leqslant$  1600  $\,$  / 1850  $\leqslant$  H  $\leqslant$  2200  $\,$ 





#### KL5677310

Glass Thickness: 8mm/10mm Tempered Glass Frame Material: 304 Stainless Steel Frame Color: Chrome, Sand finish, Brush finish, Hairline finish, Electroplated black,Matt black Size: 1400 \* 2000 mm Customizing Range: 1200  $\leqslant$  L  $\leqslant$  1800  $\,/\,$  1850  $\leqslant$  H  $\leqslant$  2200  $\,$ 



#### KL5677110

Glass Thickness: 8mm Tempered Glass Frame Material: 304 Stainless Steel Frame Color: Chrome,Sand Þnish,Brush Þnish,Hairline Þnish, Electroplated black,Matt black Size: 1200 \* 2000 mm Customizing Range:  $1200 \le L \le 1600 / 2000 \le H \le 2200$ 



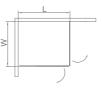




## **Product** Features

#### KL5597220

Glass Thickness: 6mm Tempered Glass Frame Material: 6463Aluminum Alloy Frame Color: Polished silver, Sand silver, Hairline finish silver Size: 900\*900\* 2000 mm Customizing Range:  $800 \le L \le 900$ 800 ≤ W ≤ 900 1850 ≤ H ≤ 2000



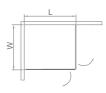






#### KL5597220

Glass Thickness: 6mm Tempered Glass Frame Material: 6463Aluminum Alloy Frame Color: Polished silver, Sand silver, Hairline finish silver Size: 900\*900\* 2000 mm Customizing Range: 800 ≤ L ≤ 900  $800 \leq W \leq 900 \qquad 1850 \leq H \leq 2000$ 



#### KL5697110L

Glass Thickness: 8mm Tempered Glass Frame Material: 304 Stainless Steel Frame Color: Chrome, Sand finish, Brush finish, Hairline finish, Electroplated black,Matt black Size: 1200 \* 2000 mm Customizing Range: 1200  $\leqslant$  L  $\leqslant$  1600 / 2000  $\leqslant$  H  $\leqslant$  2200

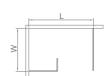


#### KL5697110

Glass Thickness: 6mm Tempered Glass Frame Material: 6463Aluminum Alloy Frame Color: Polished silver, Sand silver, Hairline finish silver Size: 900\*2000 mm Customizing Range: 550  $\leq$  L  $\leq$  900 / 1850  $\leq$  H  $\leq$  2000



Glass Thickness: 8mm Tempered Glass Frame Material: 6463 Aluminum Alloy Frame Color: Polished silver, Sand silver, Hairline finish silver Size: 900 \* 1200 \* 2000 mm Customizing Range: 1100 ≤ L ≤ 1400  $800 \leqslant W \leqslant 1200 \quad 1850 \leqslant H \leqslant 2200$ 





#### KL5599200

Glass Thickness: 8mm/10mm Tempered Glass Frame Material: 6463 Aluminum Alloy Frame Color: Polished silver, Sand silver, Hairline finish silver Size: 900 \* 1200 \* 2000 mm Customizing Range: 1100 ≤ L ≤ 1400  $800 \leqslant W \leqslant 1200 \qquad 1850 \leqslant H \leqslant 2200$ 



#### KL5599100


L

Glass Thickness: 8mm/10mm Tempered Glass Frame Material: 6463 Aluminum Alloy Frame Color: Polished silver, Sand silver, Hairline finish silver Size: 700 \* 2000 mm Customizing Range: 500 ≤ L ≤ 1400

TYN

n

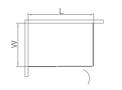
IVI -







Glass Thickness: 8mm Tempered Glass Frame Material: 304 Stainless Steel Frame Color: Chrome, Sand finish, Brush finish, Hairline finish, Electroplated black,Matt black Size: 800 \* 1200 \* 2000 mm Customizing Range: 1000 ≤ L ≤ 1400 800 ≤ W ≤ 1200 1850 ≤ H ≤ 2200



### KL5691210

Glass Thickness: 8mm Tempered Glass Frame Material: 304 Stainless Steel Frame Color: Chrome, Sand finish, Brush finish, Hairline finish, Electroplated black,Matt black Size: 1200 \* 2000 mm Customizing Range: 1000  $\leqslant$  L  $\leqslant$  1600  $\,$  / 1850  $\leqslant$  H  $\leqslant$  2200





#### KL5691310

Glass Thickness: 8mm Tempered Glass Frame Material: 304 Stainless Steel Frame Color: Chrome, Sand finish, Brush finish, Hairline finish, Electroplated black,Matt black Size: 1400 \* 2000 mm Customizing Range: 1200 ≤ L ≤ 1800 / 1850 ≤ H ≤ 2200





#### KL5191310

Glass Thickness: 8mm Tempered Glass Frame Material: 304 Stainless Steel Frame Color: Chrome, Sand finish, Brush finish, Hairline finish, Electroplated black,Matt black Size: 900 \* 900 \* 2000 mm / 1000 \* 1000 \* 2000 mm Customizing Range: 800 ≤ L ≤ 1400  $800 \leqslant W \leqslant 1400 \qquad 1850 \leqslant H \leqslant 2200$ 





## **Product** Features

#### KL5194310

Glass Thickness: 8mm Tempered Glass Frame Material: 304 Stainless Steel Frame Color: Chrome,Sand finish,Brush finish,Hairline finish, Electroplated black,Matt black Size: 900 \* 900 \* 2000 mm / 1000 \* 1000 \* 2000 mm Customizing Range:  $800 \le L \le 1400$ 800 ≤ W ≤ 1400 1850 ≤ H ≤ 2200



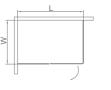
#### KL5294310

Glass Thickness: 8mm Tempered Glass Frame Material: 304 Stainless Steel Frame Color: Chrome, Sand finish, Brush finish, Hairline finish, Electroplated black,Matt black Size: 900 \* 900 \* 2000 mm / 1000 \* 1000 \* 2000 mm Customizing Range: 800 ≤ L ≤ 1400  $800 \leq W \leq 1400$   $1850 \leq H \leq 2200$ 



#### KL5594310

Glass Thickness: 8mm Tempered Glass Frame Material: 304 Stainless Steel Frame Color: Chrome, Sand finish, Brush finish, Hairline finish, Electroplated black,Matt black Size: 800 \* 1200 \* 2000 mm Customizing Range:  $1000 \le L \le 1400$ 800 ≤ W ≤ 1200 1850 ≤ H ≤ 2200



#### KL5694310

Glass Thickness: 8mm Tempered Glass Frame Material: 304 Stainless Steel Frame Color: Chrome, Sand finish, Brush finish, Hairline finish, Electroplated black,Matt black Size: 1400 \* 2000 mm Customizing Range:  $1200 \le L \le 1800 / 1850 \le H \le 2200$ 














Glass Thickness: 6mm Tempered Glass Frame Material: 6463Aluminum Alloy Frame Color: Polished silver, Sand silver, Hairline finish silver Size: 800 \* 1600 mm Customizing Range: 600  $\leqslant$  L  $\leqslant$  900  $\,$  / 1450  $\leqslant$  H  $\leqslant$  1600



# **BATHTUB SCREEN** SERIES



#### KL5698210-1

Glass Thickness: 6mm Tempered Glass Frame Material: 6463Aluminum Alloy Frame Color: Polished silver, Sand silver, Hairline finish silver Size: 1400 \* 1600 mm Customizing Range: 800  $\leqslant$  L  $\leqslant$  1400  $\,$  / 1450  $\leqslant$  H  $\leqslant$  1600



#### KL5698210-2

Glass Thickness: 6mm Tempered Glass Frame Material: 6463Aluminum Alloy Frame Color: Polished silver, Sand silver, Hairline finish silver Size: 1400 \* 1600 mm Customizing Range: 800  $\leqslant$  L  $\leqslant$  1400  $\,/\,$  1450  $\leqslant$  H  $\leqslant$  1600  $\,$ 



#### KL5698210-3

Glass Thickness: 6mm Tempered Glass Frame Material: 6463Aluminum Alloy Frame Color: Polished silver, Sand silver, Hairline finish silver Size: 1400 \* 1600 mm Customizing Range: 800  $\leqslant$  L  $\leqslant$  1400  $\,/$  1450  $\leqslant$  H  $\leqslant$  1600



SHKL SHOWER ENCLOSURE

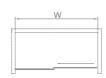






#### KL5698212-1

Glass Thickness: 10mm Tempered Glass Frame Material: 304 Stainless Steel Frame Color: Polished silver, Sand silver, Hairline finish silver Size: 1200 \* 2000 mm Customizing Range:  $1000 \le L \le 1400 / 1450 \le H \le 1600$ 





#### KL5698212-2

Glass Thickness: 10mm Tempered Glass Frame Material: 304 Stainless Steel Frame Color: Polished silver, Sand silver, Hairline finish silver Size: 1200 \* 2000 mm Customizing Range:  $1000 \le L \le 1400 / 1450 \le H \le 1600$ 



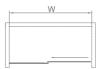






#### KL5698212-3

Glass Thickness: 6mm Tempered Glass Frame Material: 6463Aluminum Alloy Frame Color: Polished silver, Sand silver, Hairline Þnish silver Size: 1200 \* 2000 mm Customizing Range:  $1000 \le L \le 1400$  /  $1450 \le H \le 1600$ 

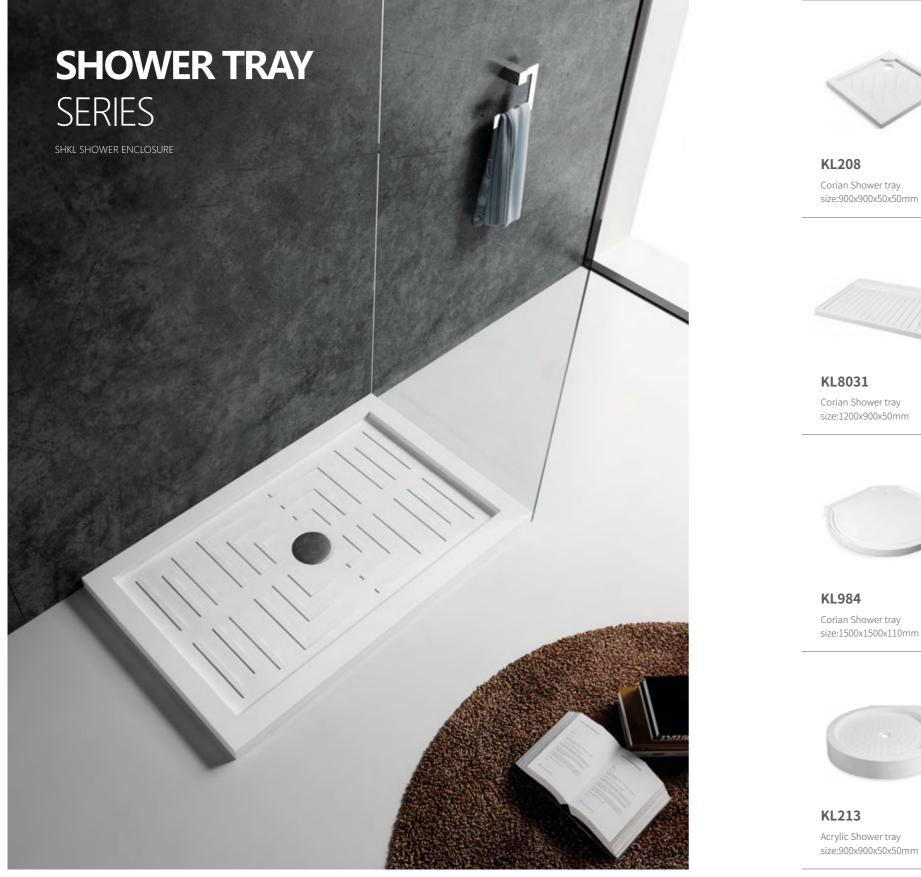




#### KL5698222

Glass Thickness: 8mm Tempered Glass Frame Material: 6463Aluminum Alloy Frame Color: Polished silver,Sand silver,Hairline Þnish silver Size: 1200 \* 2000 mm Customizing Range:  $1000 \le L \le 1400$  /  $1450 \le H \le 1600$ 





KL209 Corian Shower tray Corian Shower tray size:900x900x50x50mm size:900x900x50x50mm KL8038 Corian Shower tray Corian Shower tray size:1200x900x50mm size:900x878x50mm KL211 Corian Shower tray Acrylic Shower tray size:1500x1500x110mm size:900x900x50x50mm KL214 Acrylic Shower tray

